



July, 2024

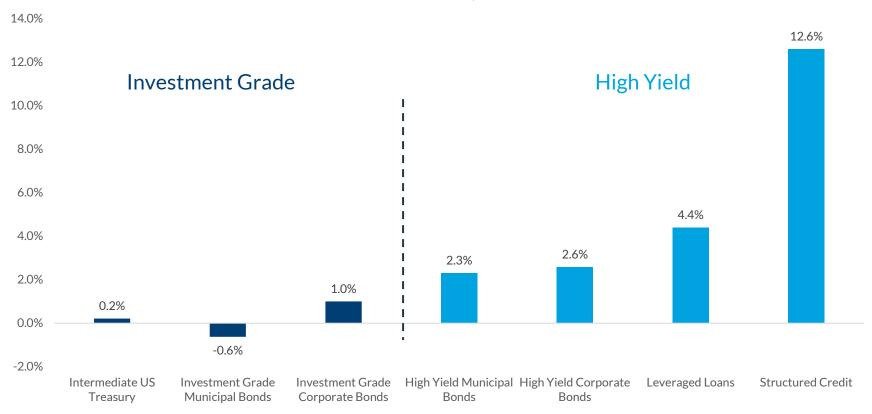
Fixed Income Perspectives Video Midyear Check-up

Michael Taila CPWA®, Managing Director, Director of Fixed Income



Fixed Income Performance as of June 30, 2024

Total Return Across Fixed Income Asset Classes YTD - June 30, 2024



Municipal bond index yields are tax-adjusted at 37% federal and 3.8% Medicare surcharge rates.

Sources: Bloomberg, CNR Research, as of May 2024. Information is not representative of any CNR product or service.

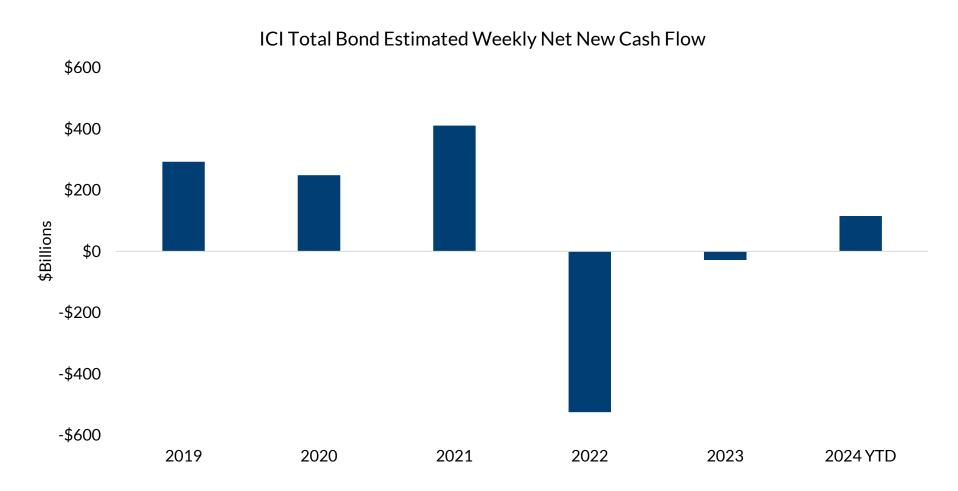
Indices are unmanaged, and one cannot invest directly in an index. Index returns do not reflect a deduction for fees or expenses. Information is subject to change and is not a guarantee of future results.

Index information: Intermediate US Treasury: Bloomberg U.S. Treasury: Intermediate Index. Investment Grade Municipal Bonds: Bloomberg U.S. 1-15 Yr. Municipal Bond Index. Investment Grade Corporate Bonds: Bloomberg U.S. Intermediate Corporate Bond Index. High Yield Municipal Bonds: Bloomberg 60% Tax-Exempt HY/40% LB Municipal Bond Index. High Yield Corporate Bonds: Bloomberg U.S. High Yield Corporate Bond Index. Leveraged Loans: Morningstar LSTA U.S. Leveraged Loan Index. Structured Credit: Palmer Square CLO BB Index.



Fund Flows in Positive Territory Support Demand

- Higher absolute yields coupled with less risk of further Fed rate hikes has attracted investor capital.
- Net additions to bond funds this year have helped counterbalance increased supply.



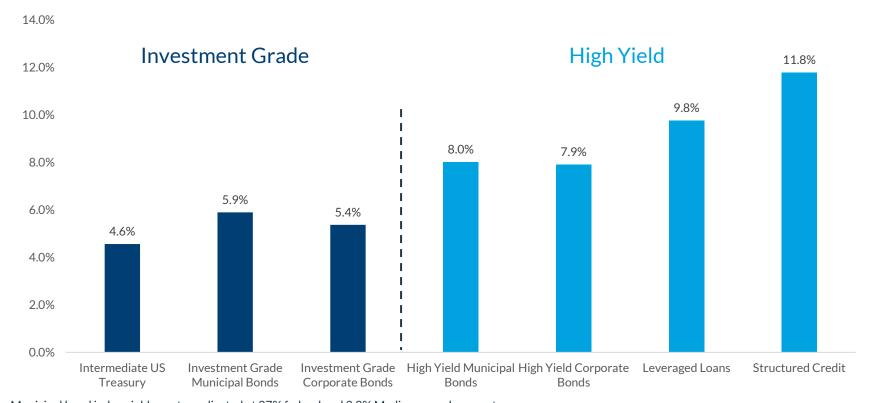
Source: Bloomberg as of 6/14/2024 Information is subject to change and is not a guarantee of future results ICI – Investment Company Institute



Yields are substantially higher

• Higher yields have opened the door to a more diversified fixed income allocation.





Municipal bond index yields are tax-adjusted at 37% federal and 3.8% Medicare surcharge rates.

Sources: Bloomberg, CNR Research, as of May 2024. Information is not representative of any CNR product or service.

Indices are unmanaged, and one cannot invest directly in an index. Index returns do not reflect a deduction for fees or expenses. Information is subject to change and is not a guarantee of future results.

Index information: Intermediate US Treasury: Bloomberg U.S. Treasury: Intermediate Index. Investment Grade Municipal Bonds: Bloomberg U.S. 1-15 Yr. Municipal Bond Index. Investment Grade Corporate Bonds: Bloomberg U.S. Intermediate Corporate Bond Index. High Yield Municipal Bonds: Bloomberg 60% Tax-Exempt HY/40% LB Municipal Bond Index. High Yield Corporate Bonds: Bloomberg U.S. High Yield Corporate Bond Index. Leveraged Loans: Morningstar LSTA U.S. Leveraged Loan Index. Structured Credit: Palmer Square CLO BB Index.

Important Information

The views expressed represent the opinions of City National Rochdale, LLC (CNR) which are subject to change and are not intended as a forecast or guarantee of future results. Stated information is provided for informational purposes only, and should not be perceived as personalized investment, financial, legal or tax advice or a recommendation for any security. It is derived from proprietary and non-proprietary sources which have not been independently verified for accuracy or completeness. While CNR believes the information to be accurate and reliable, we do not claim or have responsibility for its completeness, accuracy, or reliability. Actual results, performance or events may differ materially from those expressed or implied in such statements. All investing is subject to risk, including the possible loss of the money you invest. As with any investment strategy, there is no guarantee that investment objectives will be met, and investors may lose money. Diversification does not ensure a profit or protect against a loss in a declining market. Past performance is no guarantee of future performance.

City National Rochdale, LLC is an SEC-registered investment adviser and wholly-owned subsidiary of City National Bank. Registration as an investment adviser does not imply any level of skill or expertise. City National Bank is a subsidiary of the Royal Bank of Canada. City National Bank provides investment management services through its subadvisory relationship with City National Rochdale. Brokerage services are provided through City National Securities, Inc., a wholly-owned subsidiary of City National Bank and Member FINRA/SIPC.

Fixed Income investing strategies & products. There are inherent risks with fixed income investing. These risks include, but are not limited to, interest rate, call, credit, market, inflation, government policy, liquidity or junk bond risks. When interest rates rise, bond prices fall. This risk is heightened with investments in longer-duration fixed income securities and during periods when prevailing interest rates are low or negative.

© 2024 City National Rochdale, LLC. All rights reserved.



Index Definitions

The Bloomberg Barclays US Intermediate Corporate Bond Index is a measure of the investment grade, fixed-rate, taxable corporate bond market. It includes USD-denominated securities publicly issued by US and non-US industrial, utility and financial issuers that have between 1 and up to, but not including, 10 years to maturity. The maturity range of the bonds included in the index is between 1 to 9.9999 years.

Bloomberg U.S. 1-15 Yr. Municipal Bond Index consists of a broad selection of investment grade general obligation and revenue bonds of maturities ranging from one year to 17 years.

Bloomberg Tax-Exempt HY is market value-weighted and designed to measure the performance of U.S. dollar-denominated high-yield municipal bonds issued by U.S. states, the District of Columbia, U.S. territories and local governments or agencies.

Bloomberg U.S. 6M Treasury Bill Index: The 6 Month Treasury Bill Rate is the yield received for investing in a US government issued treasury bill that has a maturity of 6 months.

The Bloomberg Barclays U.S. Corporate High Yield Index is an unmanaged, U.S.-dollar-denominated, nonconvertible, non-investment-grade debt index. The index consists of domestic and corporate bonds rated Ba and below with a minimum outstanding amount of \$150 million.

Morningstar LSTA U.S. Leveraged Loan Index is designed to measure the performance of the 100 largest facilities in the US leveraged loan market.

Palmer Square CLO BB Index is a rules-based observable pricing and total return index for CLO debt sold in the United States, rated A, BBB or BB (or equivalent rating), i.e., mezzanine CLO debt.





New York Headquarters 400 Park Avenue New York, NY 10022 212-702-3500

Beverly Hills Headquarters 400 North Roxbury Drive Beverly Hills, CA 90210 310-888-6000

